SCRATCH & WIN DISPLAY CASE PLANOGRAM 2-Part Built-In Display Case Planogram



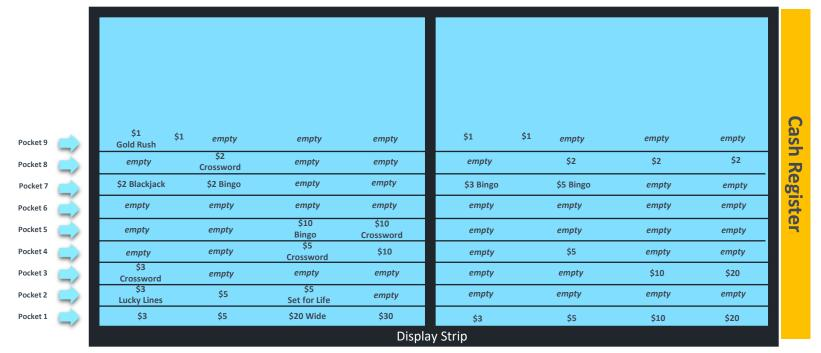
## **Tips for Sales Success:**

- / Organize your tray as shown it's designed to give more space to high-value tickets.
- / Merchandize your high-value tickets closest to the cash register.
- / Do not put anything on top of the display case, especially covering high-value tickets.
- / Leave some pockets empty so that you can allow the ticket visuals to show when overlapped.
- / Always keep your case fully merchandised.
- / Prevent out-of-stocks call Hotline to place an emergency order between call days if needed.

REMINDER An empty case means lost sales

**SHOPPERS** 

**SCRATCH & WIN DISPLAY CASE PLANOGRAM** 2-Part Built-In Display Case Planogram



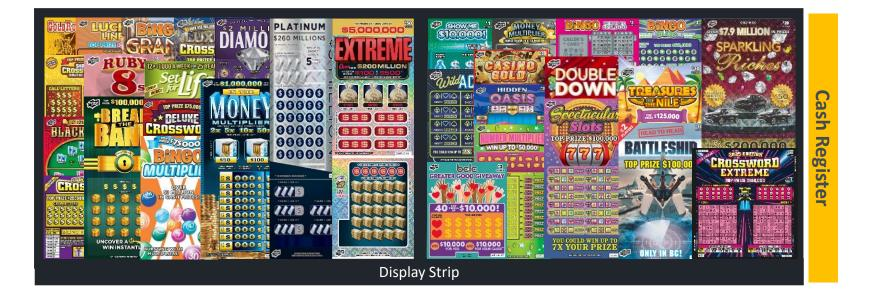
#### **Tips for Sales Success:**

- / Organize your tray as shown it's designed to give more space to high-value tickets.
- / Merchandize your high-value tickets closest to the cash register.
- / Do not put anything on top of the display case, especially covering high-value tickets.
- / Leave some pockets empty so that you can allow the ticket visuals to show when overlapped.
- / Always keep your case fully merchandised.
- / Prevent out-of-stocks call Hotline to place an emergency order between call days if needed.

REMINDER An empty case means lost sales

**SHOPPERS** 

**SCRATCH & WIN DISPLAY CASE PLANOGRAM** 2-Part Built-In Display Case Planogram



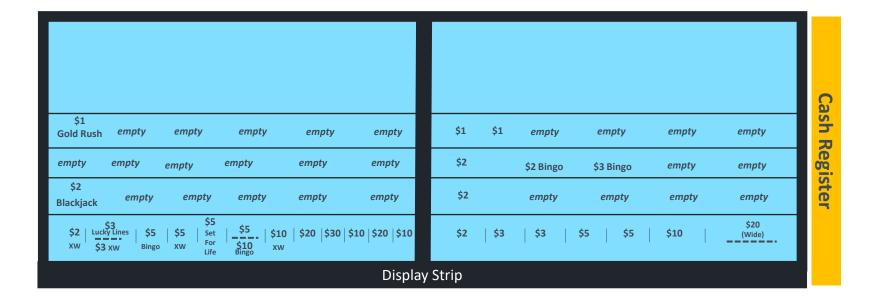
## **Tips for Sales Success:**

- / Organize your tray as shown it's designed to give more space to high-value tickets.
- / Merchandize your high-value tickets closest to the cash register.
- / Do not put anything on top of the display case, especially covering high-value tickets.
- / Leave some pockets empty so that you can allow the ticket visuals to show when overlapped.
- / Always keep your case fully merchandised.
- / Prevent out-of-stocks call Hotline to place an emergency order between call days if needed.

REMINDER An empty case means lost sales

**SHOPPERS** 

SCRATCH & WIN DISPLAY CASE PLANOGRAM 2-Part Built-In Display Case Planogram



## **Tips for Sales Success:**

- / Organize your tray as shown it's designed to give more space to high-value tickets.
- / Merchandize your high-value tickets closest to the cash register.
- / Do not put anything on top of the display case, especially covering high-value tickets.
- / Leave some pockets empty so that you can allow the ticket visuals to show when overlapped.
- / Always keep your case fully merchandised.
- / Prevent out-of-stocks call Hotline to place an emergency order between call days if needed.

REMINDER An empty case means lost sales

**SHOPPERS** 

SCRATCH & WIN DISPLAY CASE PLANOGRAM 3-Part Built-In Display Case Planogram



# Display Strip

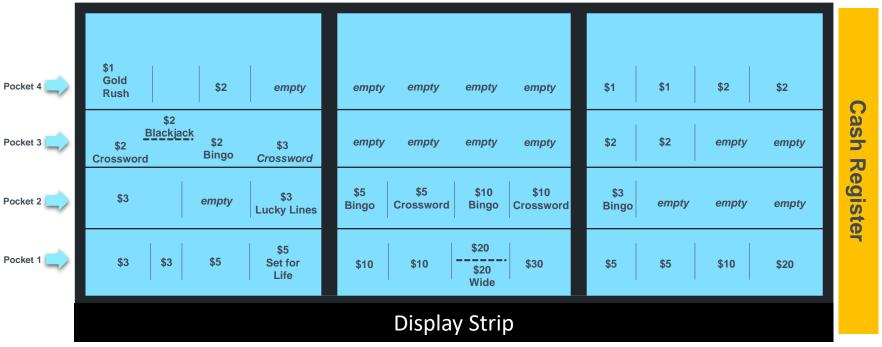
#### **Tips for Sales Success:**

- / Organize your tray as shown it's designed to give more space to high-value tickets.
- / Merchandize your high-value tickets closest to the cash register.
- / Do not put anything on top of the display case, especially covering high-value tickets.
- / Leave some pockets empty so that you can allow the ticket visuals to show when overlapped.
- / Always keep your case fully merchandised.
- / Prevent out-of-stocks call Hotline to place an emergency order between call days if needed.

REMINDER An empty case means lost sales

SHOPPERS

**SCRATCH & WIN DISPLAY CASE PLANOGRAM** 3-Part Built-In Display Case Planogram



### **Tips for Sales Success:**

- / Organize your tray as shown it's designed to give more space to high-value tickets.
- / Merchandize your high-value tickets closest to the cash register.
- / Do not put anything on top of the display case, especially covering high-value tickets.
- / Leave some pockets empty so that you can allow the ticket visuals to show when overlapped.
- / Always keep your case fully merchandised.
- / Prevent out-of-stocks call Hotline to place an emergency order between call days if needed.

REMINDER An empty case means lost sales

**SHOPPERS**